

Administration Case Report: Laparoscopic Hemicolectomy

This case report represents the individual experience of Dr Jeff Gadsden, and is intended to demonstrate his methodology for using EXPAREL in patients undergoing laparoscopic hemicolectomy.

Pacira BioSciences, Inc. recognizes that there are alternative methodologies for administering local anesthetics, as well as individual patient considerations when selecting the dose for a specific procedure.

EXPAREL is a local anesthetic that produces postsurgical analgesia in patients aged 6 years and older. It is administered via single-dose infiltration. When infiltrated into the surgical site, it produces local analgesia. It may also be infiltrated in the fascial plane to produce regional analgesia as a regional field block. Regional anesthetic techniques to produce regional analgesia include, but are not limited to, transversus abdominis plane (TAP) block, pectoralis (PEC) and serratus anterior plane (SAP) blocks, erector spinae plane (ESP) block, and quadratus lumborum (QL) block. EXPAREL may also be administered as an interscalene brachial plexus nerve block in adults to produce postsurgical regional analgesia in total shoulder arthroplasty (TSA) and rotator cuff repair (RCR) procedures.

CASE INFORMATION	
Physician Name	Jeff Gadsden, MD, FRCPC, FANZCA
Affiliation	Associate Professor of Anesthesiology, Duke University School of Medicine, Durham, NC
Surgical Case Performed	Hand-assisted laparoscopic right hemicolectomy
Inpatient or Outpatient Procedure	Inpatient
PATIENT CHARACTERISTICS	
Gender	Female
Age	72 years
Patient History and Characteristics	Patient presented with stage II adenocarcinoma of the ascending colon. Past history included osteoarthritis, chronic obstructive pulmonary disease, and rate-controlled atrial fibrillation. No prior abdominal surgery
PROCEDURAL DETAILS	
Incision Size	6-cm midline epigastric incision for hand port plus 3 additional 5-mm laparoscopic port incisions
Preoperative Analgesics Used	20 mL (266 mg) EXPAREL admixed with 40 mL of 0.25% bupivacaine HCI; acetaminophen 975 mg PO; celecoxib 400 mg PO
Intraoperative Analgesics Used	Ketamine 0.25 mg/kg bolus; magnesium 2 g IV; dexamethasone 10 mg IV; fentanyl IV prn
Dose of EXPAREL and Total Volume Used	20 + 40 = 60 Expand with normal saline to desired volume. EXPAREL (266 mg) Bupivacaine HCI 0.25% Expand with normal saline to desired volume.

IV=intravenous; P0=by mouth; prn=as needed.

The recommended dose of EXPAREL for adults is based on the size of the surgical site, the volume required to cover the area, and individual patient factors that may impact the safety of an amide local anesthetic. The maximum dose of EXPAREL should not exceed 266 mg. The recommended dose of EXPAREL for patients aged 6 to <17 years old is 4 mg/kg, up to a maximum of 266 mg. The maximum dose of EXPAREL for interscalene brachial plexus nerve block in adults should not exceed 133 mg.

EXPAREL can be administered unexpanded (20 mL) or expanded to increase volume up to a total of 300 mL (final concentration of 0.89 mg/mL [ie, 1:14 dilution by volume]) with normal (0.9%) saline or lactated Ringer's solution.

Bupivacaine HCl (which is approved for use in patients aged 12 and older) may be administered immediately before EXPAREL or admixed in the same syringe, as long as the ratio of the milligram dose of bupivacaine HCl to EXPAREL does not exceed 1:2. Admixing may impact the pharmacokinetic and/or physicochemical properties of EXPAREL, and this effect is concentration dependent. The toxic effects of these drugs are additive and their administration should be used with caution, including monitoring for neurological and cardiovascular effects related to local anesthetic systemic toxicity. Other than with bupivacaine, EXPAREL should not be admixed with other drugs prior to administration.

Please see Important Safety Information on the last page and refer to accompanying full Prescribing Information, which is also available at www.EXPAREL.com.

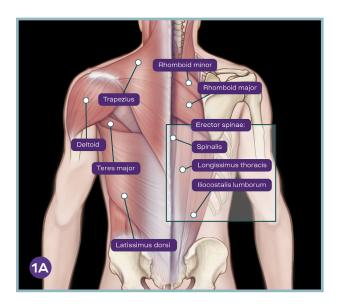


FIGURE 1A. Erector spinae muscle group



FIGURE 1B. Transducer and needle entry position for the ESP block at T10

- ESP blocks were performed in the preoperative block area. For this procedure, Dr Gadsden prepared 2 syringes of injectate, each containing 10 mL (133 mg) of EXPAREL® (bupivacaine liposomal injectable suspension) and 20 mL (50 mg) 0.25% bupivacaine HCl
- The patient was positioned laterally with hips flexed, and midazolam 2 mg IV was administered for sedation
- A linear ultrasound probe was placed in a parasagittal orientation and the transverse process of T10 identified deep to the erector spinae muscle group

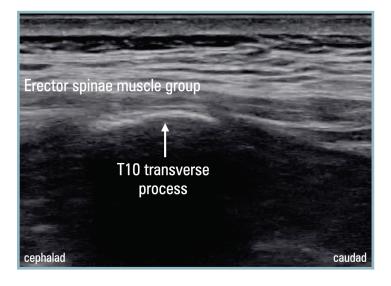


FIGURE 2. Sonoanatomy prior to needle insertion

 A 21-gauge, 100-mm needle was advanced from the caudad aspect of the probe until contact was made with the transverse process

INFILTRATION NOTES (cont)

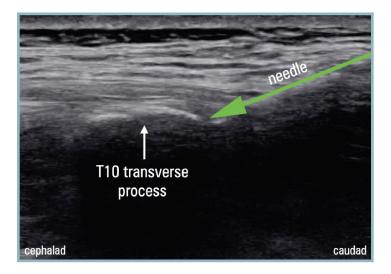


FIGURE 3. Needle contacting T10 transverse process

- Small boluses (1 mL) of saline were injected to confirm needle position underneath the deep fascia of the muscle, and the needle redirected to ensure the tip was not intramuscular
- Once satisfied with needle position, 30 mL of the expanded EXPAREL mixture was slowly administered

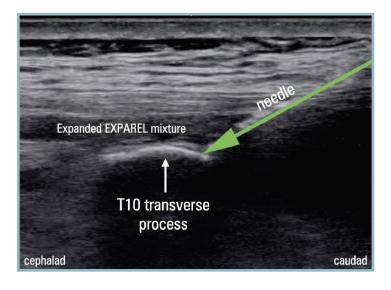


FIGURE 4. Pool of expanded EXPAREL mixture "lifting" the erector spinae muscle group off the transverse process

- The correct injection plane was confirmed by observing cephalocaudal spread and a lifting of the muscle off the transverse process
- The block was then repeated on the contralateral side with 30 mL of the expanded EXPAREL mixture

TIPS

- The ESP block can be performed with the patient in the seated, lateral, or prone position. This block can also be performed at the end of the procedure and prior to extubation with the patient on their side
- The correct (T10) level can be determined by scanning 5 to 10 cm off the midline to visualize the ribs. Moving the probe
 caudad, the last rib encountered will be the 12th rib. The probe is then moved cephalad until the 10th rib is observed, then
 moved medially until the T10 transverse process comes into view
- The ESP block should be performed at the midpoint of the expected surgical area. In this example, depositing the expanded EXPAREL mixture at T10 provides coverage both cephalad and caudad to cover most (if not all) of the abdominal wall.
 Dr Gadsden always consults with the surgeon ahead of time to confirm the approach, especially as it relates to placement of ports and mini-laparotomies for these procedures
- Dr Gadsden always uses normal saline to hydrolocate the needle tip and ensure that the expanded EXPAREL mixture
 will be deposited deep into the erector spinae muscle group, not intramuscularly

IMPORTANT SAFETY INFORMATION

Important Safety Information

EXPAREL is contraindicated in obstetrical paracervical block anesthesia.

Adverse reactions reported in adults with an incidence greater than or equal to 10% following EXPAREL administration via infiltration were nausea, constipation, and vomiting; adverse reactions reported in adults with an incidence greater than or equal to 10% following EXPAREL administration via interscalene brachial plexus nerve block were nausea, pyrexia, and constipation.

Adverse reactions with an incidence greater than or equal to 10% following EXPAREL administration via infiltration in pediatric patients six to less than 17 years of age were nausea, vomiting, constipation, hypotension, anemia, muscle twitching, vision blurred, pruritus, and tachycardia.

If EXPAREL and other non-bupivacaine local anesthetics, including lidocaine, are administered at the same site, there may be an immediate release of bupivacaine from EXPAREL. Therefore, EXPAREL may be administered to the same site 20 minutes after injecting lidocaine.

EXPAREL is not recommended to be used in the following patient populations: patients <6 years old for infiltration, patients younger than 18 years old for interscalene brachial plexus nerve block, and/or pregnant patients.

Because amide-type local anesthetics, such as bupivacaine, are metabolized by the liver, EXPAREL should be used cautiously in patients with hepatic disease.

Warnings and Precautions Specific to EXPAREL

Avoid additional use of local anesthetics within 96 hours following administration of EXPAREL.

EXPAREL is not recommended for the following types or routes of administration: epidural, intrathecal, regional nerve blocks **other than interscalene brachial plexus nerve block**, or intravascular or intra-articular use.

The potential sensory and/or motor loss with EXPAREL is temporary and varies in degree and duration depending on the site of injection and dosage administered and may last for up to 5 days, as seen in clinical trials.

Warnings and Precautions for Bupivacaine-Containing Products

Central Nervous System (CNS) Reactions: There have been reports of adverse neurologic reactions with the use of local anesthetics. These include persistent anesthesia and paresthesia. CNS reactions are characterized by excitation and/or depression.

Cardiovascular System Reactions: Toxic blood concentrations depress cardiac conductivity and excitability, which may lead to dysrhythmias, sometimes leading to death.

Allergic Reactions: Allergic-type reactions (eg, anaphylaxis and angioedema) are rare and may occur as a result of hypersensitivity to the local anesthetic or to other formulation ingredients.

Chondrolysis: There have been reports of chondrolysis (mostly in the shoulder joint) following intra-articular infusion of local anesthetics, which is an unapproved use.

Methemoglobinemia: Cases of methemoglobinemia have been reported with local anesthetic use.

Disclosure: Dr Gadsden is a paid consultant for Pacira BioSciences, Inc.

Full Prescribing Information is available at www.EXPAREL.com.

